FLORIDA MIDDLE MARKET INDICATOR

2Q 2015

FLORIDA GROWTH



Revenue Growth vs. National

8.9%

FLORIDA MIDDLE MARKET GROWTH **OVER THE PAST 12 MONTHS**

6.6%

Past 12 Months **National**

5.2%

FLORIDA MIDDLE MARKET GROWTH **OVER THE NEXT 12 MONTHS**

5.1%

Next 12 Months **National**

Employment Growth

FLORIDA MIDDLE MARKET GROWTH **OVER THE PAST 12 MONTHS**

3.9%

Past 12 Months National

FLORIDA MIDDLE MARKET GROWTH **OVER THE NEXT 12 MONTHS**

2.7%

Next 12 Months **National**

Florida companies more confident Preparing for growth through in local economy capital investment



GLOBAL ECONOMY 78%

NATIONAL ECONOMY

LOCAL ECONOMY

83%

Middle market companies in Florida are sending a strong message that they are poised to invest.



| | | | | | | | | VS. NATIONAL MIDDLE MARKET | | | | | | | | |

58%

73%

83%

FOR MORE INFORMATION VISIT MIDDLEMARKETCENTER.ORG







MEET FLORIDA'S MIGHTY MIDDLE MARKET

Florida's Middle Market Defined

ANNUAL REVENUE

\$10MM-\$1B







NEARLY

7,000

BUSINESSES



MORE THAN

\$277B

IN ANNUAL REVENUE



REPRESENTS

0.4%

OF ALL FLORIDA COMPANIES



GENERATES

25%

OF ALL FLORIDA
BUSINESS REVENUE







EMPLOYS

21%

OF THE FLORIDA WORKFORCE



Diverse



construction 11.6%



HEALTHCARE 9.6%



RETAIL TRADE

12.4%



FINANCE & INSURANCE

6.1%



PROFESSIONAL SERVICES 7.8%



MANUFACTURING 11.3%



WHOLESALE TRADE

14.4%



AGRICULTURE 0.8%



TRANSPORTATION & WAREHOUSING

3.3%

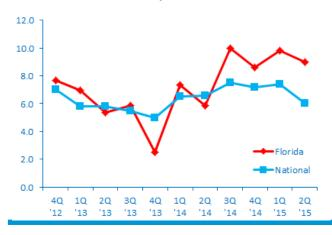
SOURCE: 2014 D&B DATA

FLORIDA MIDDLE MARKET INDICATOR

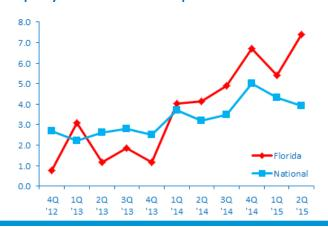
20 2015

FLORIDA GROWTH **VS. NATIONAL**

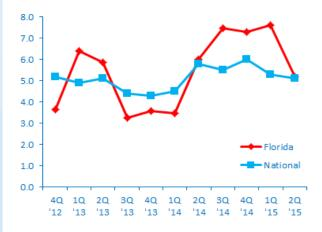
Revenue Growth past 12 months



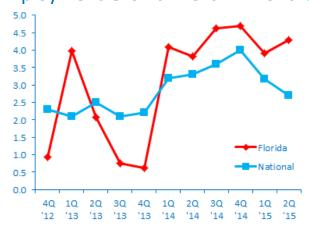
Employment Growth past 12 months



Revenue Growth next 12 months



Employment Growth next 12 months



FOR MORE INFORMATION VISIT MIDDLEMARKETCENTER.ORG



In Collaboration With



